
## LEGEND AND INTEGRA







## MOST WORLD-CLASS CARS MAKE A STATEMENT. THE ACURA LEGEND MAKES A DECLARATION OF INDEPENDENCE.

There is a special class of driver emerging on the automotive scene today. These discerning individuals understand that innovation, intelligence and performance are the truest expressions of personal style where it counts most. Behind the wheel.

It is for this special breed of driver that the precision crafted Acura Legend was created. The Legend Coupe, with its distinctive sports styling. The Legend Sedan, with the stately elegance of a performance touring sedan.

Automobiles that mate the most sophisticated technology with the finest craftsmanship. That are built around the single most important element in an automobile: the driver.

Working from the inside out, the designers focused on the total integration of car and driver. Starting with the creation of an innovative, stress reducing driving environment which places the driver in total command.

Every element of the stylish Legend interior functions as a natural extension of the driver. From the large analog gauges and precisely positioned switches and controls, to the multi-adjustable driver's seat that holds you comfortably in place, even during spirited driving.

Advanced aerodynamic styling with drag coefficients that are equal to or better than most exotic sports cars—minimize wind noise and turbulence, while also providing exceptional driver visibility.

Of course, the real beauty of the Legend Coupe and Sedan might be said to be what you don't see. A responsive 160-horsepower 24-valve SOHC V-6 with programmed fuel injection. Optional dual mode electronically-controlled 4-speed automatic transmission. An innovative 4-wheel independent double-wishbone suspension that provides responsive, sure-footed handling and a quiet, comfortable ride.

Along with speed-sensitive powerassisted rack-and-pinion steering, 4wheel disc brakes—with an Anti-Lock Braking (ALB) system on Legend L and LS. And a Supplemental Restraint System (SRS) driver's side air bag that's standard on all models.

Precision Crafted Performance. It's everything discerning drivers demand in a luxury performance automobile today. And what you receive in the exciting Acura Legend Coupe and Sedan.



The 1989 Acura Legend Sedan. A refined, world-class touring sedan marked by classic styling, responsive performance and confidence-inspiring handling.

## LEGEND STYLE: ADVANCED ENGINEERING, OUTSTANDING QUALITY AND SAFETY, LASTING VALUE.

The Acura Legend. The highest achievement in engine and suspension technology, advanced aerodynamics, intelligent ergonomics and uncompromising quality.

Quality that is apparent in the classic styling. And in the deep, lustrous sheen of the unique 23-step, 4-coat, 4-bake finish. In the rich luxurious feel of leather-trimmed upholstery or elegant Moquette fabric. And the seemingly endless list of standard equipment and features.

Of course, there is an added level of quality to be experienced with every drive.

You feel it in the refined enginedeveloped by engineers with years of international Grand Prix race-winning experience. And in the confidenceinspiring handling provided by the 4-wheel double-wishbone suspension.

You feel it in the unique sense of security provided by the ergonomically-designed interior, and the stress reducing driving environment. So you enjoy driving as never before.

Safety is an important element of the Legend design. Standard features include rigid, computer-designed unit-

body construction, protective steel door beams, 5 mph front and rear bumpers and three-point front and rear outboard seat belts.

Every Acura Legend Coupe and Sedan is also equipped with a Honda Research and Development Co., Ltd. designed Supplemental Restraint System (SRS), featuring a driver's side air bag. Used in conjunction with the three-point seat belt, the air bag cushions the driver's head and upper torso when deployed in a potentially dangerous frontal impact.

And while hazards are sometimes unavoidable, confident, sure, stopping ability is provided by powerassisted dual-diagonal 4-wheel disc brakes. Honda-designed Anti-Lock Braking (ALB) system, standard on the Legend L and LS, helps you to maintain steering control in panic stop situations even on slippery surfaces or in inclement weather.

Whether you select the Legend Coupe or Sedan, the advanced engineering adds immeasurable value to the lasting ownership experience. Not to mention what it adds to the sheer joy of driving.





With 160 horsepower and the agile handling of the 4-wheel independent suspension at your command, the Acura Legend provides an exhilarating driving experience.







Low profile halogen headlights contribute to low coefficients of drag.





The 23-step, 4-coat, 4-bake painting process provides a deep, hustrous finish.





# THE ACURA LEGEND. FEW THINGS IN LIFE COME SO COMPLETE.

Performance and luxury. Blended together in an extensive list of engineering and comfort features. In your choice of Legend, Legend L or Legend LS Coupe and Sedan models.

SPECIFICATIONS		
Engine Type		HC, 90°V-6, 24-valve
Horsepower (SAE net).		160 hp @ 5900 KPW
Torque (SAE net)		1bsft. @ 4500 RPM
Induction System		ntake Control System
Transmissions	, 5-speed manual (standard). Electronic 4-speed	dual mode automatic
	with programmed lockup torque	e converter (optional,
Suspension		
	sprin	gs and stabilizer bars
Steering	Speed-sensitive power-assi Michelin MXV 205/60-15 (V-rated on Coupe	isted rack-and-pinior
Tires	Michelin MXV 205/60-15 (V-rated on Coupe	e) (H-rated on Sedan
Braking System	Dual diagonal, power	-assisted 4-wheel disc
Anti-Lock Braking (ALB)	System Honda-designed /	
	wheel sensors and electronic	
Supplemental Restraint Sy	stem (SRS), Honda-designed driver's side	air bag/knee bolster
Coefficient of Drag (Cd) .		Sedan) 0.30 (Coupe
	Approximately 18.0 I	
Recommended Fuel		led Regular 87 ( $\frac{R+M}{2}$ )
Fuel Mileage (City/Highw	ay),	le at time of printing
i ber inneuge (eit) i ingin		lee dealer for details.
Curb Weight:	Sedan	Coupe
(Schead)	3146 lbs. (1427 kg).	3080 lbg (1401 kg
(Automatic)	3186 lbs. (1445 kg)	3128 lbc (1401 kg
	94.0 cu. ft.	
EPA Fassenger volume	14.0 cu. ft.	15 0 cu, ft
	108.0 cu. ft.	
EXTERIOR DIMENSION		100 - 100 - 100 - 100 - 100 - 100 - 100 - 100 - 100 - 100 - 100 - 100 - 100 - 100 - 100 - 100 - 100 - 100 - 100
	Sedan	Coupe
Wheelbase		106.5 in. (2705 mm
Frack, Front		59.1 in. (1500 mm
Track. Rear		59.1 in. (1500 mm
Overall Length.		188.0 in. (4775 mm
Overall Height		53.9 in. (1369 mm
WARRANTIES		
Shahita dhe babala ka dhe ki ng bina ka babala ba shi na babala ka shi ka ka shi ka shi ka shi ka shi ka shi k	3-year/36.000	mile limited warrant
Ordinary mountainance ite	ns or adjustments, parts subject to normal wear and	replacement and



SEDAN SEDANL SEDANLS COUPE COUPEL COUPELS

EXTERIOR FEATURES

with memory — Passenger's power seat — • Standard Opt Optional —Not Available 4 Heated Mirror fea e not a For complete list of standard and optional features see Legend product brochure.

		and the second second		
1 EGEND CO	LOR COMBIN	ATIONS		INTERIOR

LEGENDLOL	JK COMDIT	NALIONS		INTERI	OR .	
EXTERIOR	SEDAN	SEDAN L <sup>2</sup>	SEDAN LS3	COUPE	COUPE L <sup>2</sup>	COUPE LS3
Olympia White	Burgundy	Ivory	-	Charcoal Blk	Ivory	lvory
Seattle Silver†	- 16	-	Burgundy			
Bahama Gold†	lvory	Ivory	Ivory	Ivory	Ivory	lvory
Tuscany Taupe†		Ivory	Ivory	-	+	
Phoenix Red	-		-	Charcoal Blk	lvory	
Persian Red*		Charcoal Blk	Charcoal Blk		e no te	Charcoal Blk
Chateau Red†	Burgundy	-	-		1	
Geneva Green*			Ivory	-	Ivory	Ivory
Laurel Blue†			-	1		Blue
Florence Blue <sup>+</sup>	Blue	Blue	-	Blue	-	
Noble Silver†	-		-		Charcoal Blk	-
Asturias Gray†	Gray	-		-	-	-
Ebony Black+		Charcoal Blk		-	Charcoal Blk	
Granada Black*			Ivory		-	Ivory

Öpt

Acu

Music's

n LS

1) Moquette fabric 2) Moquette fabric or Leather-trimmed 3) Leather-trimmed (†) Metallic \*) Pearl

The sophisticated Legend SOHC 24-valve 2.7-liter aluminum alloy V-6, with programmed fuel injection and Variable Intake Control System, is a model of smooth, quiet operation, outstanding efficiency and superb driveability across a broad rpm range.

L



1

hel

riboro

V.K

## THE ACURA INTEGRA. HIGH STANDARDS EVEN IN THE OPTIONS.

The Acura Integra. Available in 3-door and 5-door models. And choice of full-feature RS or the stylish LS trim levels.

SPECIFICATIONS	
Engine Type	
Transmissions	
	4-speed automatic with lockup
	torque converter (optional)
Suspension.	Front independent with torsion bars, struts and
	stabilizer bar. Rear semi-independent with
	beam axle, Panhard rod and stabilizer bar
	Power-assisted rack-and-pinion
Tires	
Braking Systems	
Coefficient of Drag (Cd)	
Fuel Capacity	Approximately 13.2 U.S. gallons (50 liters)
Recommended Fuel	Unleaded regular 87 $\left(\frac{R+M}{2}\right)$
	(For comparison nurnoses only California
	figures are the same.)
Curb Weight:	3-2001 3-2001
	2313 lbs. (1049 kg) 2390 lbs. (1084 kg)
	2355 lbs. (1068 kg) 2396 lbs. (1087 kg)
EPA Passenger Volume	
EPA Total Volume	16.0 cu. ft
1.171 10tal volume	······· 90.0 cu. II. ······· 90.0 cu. II.
EXTERIOR DIMENSIONS	

3-Door	5-Door
96.5 in. (2450 mm)	99.2 in. (2520 mm)
	55.9 in. (1420 mm)
56.5 in. (1435 mm)	56.5 in. (1435 mm)
168.7 in. (4285 mm)	171.5 in. (4355 mm
52.9 in. (1345 mm)	52.9 in. (1345 mm)

#### WARRANTIES

. 6000)19

Specifications, features, illustrations and equipment shown in this catalog are based upon the latest available information at the time of publication. Although descriptions are believed correct, accuracy cannot be guaranteed. American Honda Motor Co., Inc. reserves the right to make changes at any time, without notice or obligation, in colors, specifications, accessories, materials and models. Some vehicles are shown with optional equipment.

rlborg

 $\mathsf{Bose}^{\oplus}$  is a registered trademark of Bose Corporation. Covered by patent rights issued and/or pending.

EXTERIOR FEATURES				
	3-Door RS	3-Door LS	5-Door RS	5-Door LS
Tinted glass			•	•
Dual remote operated door mirrors	•	•	٠	•
Retractable halogen headlights	•	•	٠	•
Light alloy wheels (5.5 JJ x 14)	Opt	•	Opt	•
Full wheel covers	•	-	•	$\pm$
Wraparound body side moulding	•	•	•	•
Rear window defroster	•	•	•	•
Rear window wiper/washer	•	•	٠	•
INTERIOR FEATURES: COMFORT	AND CONVE	NIENCE		
Air conditioning	Opt	Opt	Opt	Opt
Soft-touch heating and				
ventilation controls	•	•	•	•
AM/FM stereo ETR with	0.4		0-4	
cassette, 4 speakers	Opt	•	Opt	
Power-operated sunroof with				
sliding shade Power windows/door locks				
Cruise control				
Remote hatch/fuel filler releases				
Adjustable steering column				
Digital quartz clock		•		
Tachometer			•	•
Childproof rear door locks	$\rightarrow$	-	•	•
INTERIOR FEATURES: SEATING	AND TRIM			
Reclining front bucket seats	•	•	•	•
Split fold-down rear seatbacks	•	•	•	•
Full length center console	•	•	•	•
Full interior/cargo area carpeting	•	•	•	٠
Rear cargo area cover	•	•	•	•
Adjustable seat belt anchors	-	( ) ( ) ( ) ( ) ( ) ( ) ( ) ( ) ( ) ( )	•	•
• Standard Opt Optional - Not Available				
For complete list of standard and optic	onal features see	Integra product l	prochure.	
INTEGRA COLOR COMPLINATION	10	INTE	NOD	

INTEGRA COLOR COMBIN.	ATIONS	INTER	RIOR	
EXTERIOR	3-Door RS <sup>1</sup>	3-Door LS <sup>2</sup>	5-Door RS <sup>1</sup>	5-Door LS <sup>2</sup>
Polar White	Blue	Black & Beige	-	Blue
Almond Cream	-	-	Beige	
Laguna Gold Metallic	-	Black & Beige	-	Beige
Rio Red	Black	Black	Beige	
Cardinal Red Metallic		-		Gray
Superior Blue Metallic	Blue	Blue	Blue	Blue
Blade Silver Metallic	Black	-	Gray	-
Asturias Gray Metallic	-	-	-	Gray
Flint Black Metallic	-	Black & Beige	-	-

1) Moquette/Tricot fabric 2) Moquette fabric

The technically advanced Integra DOHC 16-valve 1.6-liter four-cylinder engine, with computer-controlled programmed fuel injection and lightweight aluminum construction, develops ample horsepower and torque for sporty performance under all driving conditions.

The Marlboro McLaren Honda Formula 1 cars have been a dominant force on the international Grand Prix racing circuit in 1988. The designers of the Acura Legend and Integra engines draw on Honda Motor Co., Ltd.'s extensive Formula 1 experience in the development of the powerplants.



## THE INTEGRA BEGINS WITH THE IDEA THAT DRIVING SHOULD BE FUN.

Sports sedan owners have always desired more from a vehicle than other drivers. They demand and appreciate style, versatility and performance.

The Acura Integra 3-door and 5-door sports sedans meet those demands. And more. Offering a special balance of sleek aerodynamic styling, hatchback utility, state-of-the-art engineering, and spirited performance that's unmatched in its class.

Starting with the exacting design standard known as Precision Crafted Performance, the Integra design team set out to create a truly interactive relationship between car and driver.

Advanced computer-aided design techniques and extensive wind tunnel testing were utilized in development of the rigid unit-body structure and stylish wedge-shaped body.

Fully-integrated front air dam, retractable halogen headlights, flush glass and door handles and smoothly sloped rear window contribute to a low coefficient of drag of just 0.34.


The low, sloping hood and large glass area give a commanding 310 degrees of visibility from the ergonomically designed Integra cockpit. The wraparound instrument panel places the white-on-black analog gauges right in front of you for enhanced readability, while the most frequently used switches and controls have been positioned within easy reach of the comfortably padded steering wheel.

Every Integra is comfortable and surprisingly spacious. The front bucket seats provide firm lateral and back support, while a split fold-down rear seat increases cargo capacity and utility. The convenient hatchback design features easy accessibility and standard cargo cover.

It's a combination of sporty performance and beauty that makes the Acura Integra easy to live with. No matter what your lifestyle demands from a car.



The 1989 Integra sports sedan's spirited performance comes from a 118-horsepower DOHC 16-valve 1.6liter engine paired with a sports-tuned suspension.







The large, analog gauges are precisely positioned for easy readability.



The deeply bolstered front bucket seats hold the driver securely in place.





## INTEGRA SPIRIT: RESPONSIVE PERFORMANCE, CRISP HANDLING AND A CHOICE OF FEATURES.

The formula for the Acura Integra sports sedan's spirited performance starts with a sophisticated 118-horsepower 1.6-liter, 16-valve, dual overhead cam four cylinder engine. It's a powerplant embodying lessons derived from many years of Formula 1 Grand Prix racing. Like four valves per cylinder. Computer-controlled programmed fuel injection. And weight-saving aluminum construction. It's serious performance for serious drivers.

Of course, an engine this responsive deserves handling equal to the task. Which is what's provided by the Integra sports sedan's combination of an equal-length halfshaft front-wheel drive system, power-assisted rack-andpinion steering and standard powerassisted 4-wheel disc brakes.

And independent strut/torsion bar front suspension, trailing link rear suspension and stabilizer bars front and rear. All this is capped off by performance-oriented 195/60R14 steelbelted radial tires mounted on styled steel or light alloy wheels. Helping translate the smooth

Helping translate the smooth Integra power to the road is a choice of precise, short-throw 5-speed manual or refined 4-speed automatic transmission with lockup torque converter.

These advanced technology systems work together to provide a most exhilarating driving experience.


But comfort is not forgotten, either, in the rich, durable fabric upholstery, full length center console and thickly padded steering wheel mounted on a standard adjustable steering column.

So whether you choose the sporty 3-door or stylish 5-door, in fullyequipped RS or stylish LS trim levels, Integra delivers the quality, reliability, features, appearance and performance that stands out from the crowd.



A special 3-coat, 3-bake painting process provides a deep, lustrous finish. It's just one example of the quality manufacturing of every Acura Integra.

### GEND AND IN ⊣`((



#### THAT BUILT 'S REPUTAT EX 330)/(P $\mathbf{D}_{\mathbf{N}}$ **CUSTOMER EXPECTATIONS.**

The extraordinary Acura own-ership experience begins with a very special buying experience.

From the moment you enter a modern, state-of-the-art Acura sales and service facility, you'll be treated with the courtesy and respect that has made Acura the top ranked name-Acura dealers. plate in overall customer satisfaction in the annual J.D. Power and

Associates Customer Satisfaction

Index (CSI) Survey two years in a row.\* And once you've bought your Acura Legend or Integra, that outstanding attention does not stop. You're supported wherever you go by a nationwide network of quality

The Acura promise: A total commitment to your lasting satisfaction.

